

WEMBLEY Paired Patio Home Collection

welcome home.

Approximately 1247 sq ft and Up











Images & Options Available at fischerhomes.com

Our Plans Include You



OWNER'S

SUITE

12-0 X 15-0

OPT. DOOF

REF

RCH

KITCHEN

10-0 X 12

- OPT. DOOR

TWO-ÇAR GARAGE

€_____ UP

INCLUDED

PATIO 14-0 X 10-0

FAMILY

ROOM

15-0 X 16-10

DINING

W.H.

(COVERED PORCH)

INCLODED DOOR/ ELIMINATE W/ OPTIONAL DOUBLE DOORS

BEDROOM 2/

STUDY 10-5 X 10-5 OPTIONAL DOUBLE DOORS

11-4 X 12-11



Approximately 1247 sq ft and Up

FIRST FLOOR FEATURES

- Open Floor Plan with Island Kitchen
- Included Living Room / Optional Study
- Included First Floor Owner's Suite
- Large Owner's Suite Walk-in Closet
- Optional Double Vanity in Owner's Bath
- Included First Floor Deck
- Included Two-Car Garage
- Optional Electric Fireplace
- Included Covered Porch Entry

OPTIONAL LOWER LEVEL

- Included Large Finished Lower Level
- Included Full Bath
- Included Bedroom 2 / Optional Bedroom 3
- Optional Wet Bar

FINISHED FIRST FLOOR= 1247 SQ. FT. FINISHED LOWER LEVEL= 948 SQ. FT. TOTAL FINISHED= 2,195 SQ. FT. UNFINISHED LOWER LEVEL= 248 SQ. FT. GARAGE= 416 SQ. FT. FRONT PORCH= 38 SQ. FT. TOTAL UNDER ROOF= 1,701 SQ. FT.



Images & Options Available at **fischerhomes**.com

Copyright © 2023 Fischer Homes, Inc. "Because we are constantly improving our product, we reserve the right to change features, brand names, dimensions, architectural details and designs. This brochure is for illustrative purposes only and not part of a legal contract. Windows, doors, and ceilings may vary on options and elevations selected. Not all features nor options are shown. Please ask our sales counselor for complete information."

RVSD. 01/23 IM 05/20

FIRST FLOOR DESIGN

OPT. ATTIC STORAGE w/ PULL-DOWN STAIR

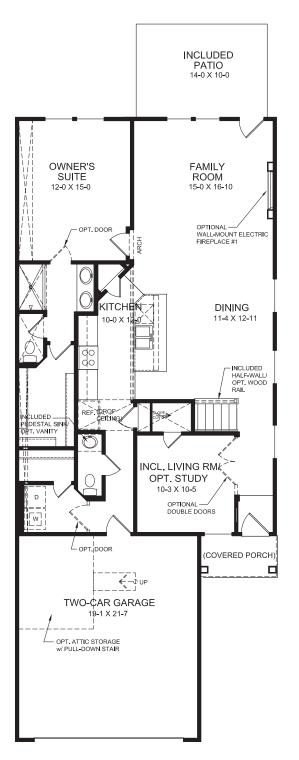


WEMBLEY Paired Patio Home Collection

Approximately 1247 sq ft and Up

RVSD. 01/23

IM 05/20



FIRST FLOOR DESIGN WITH OPTIONAL LOFT

EQUAL HOUSIN

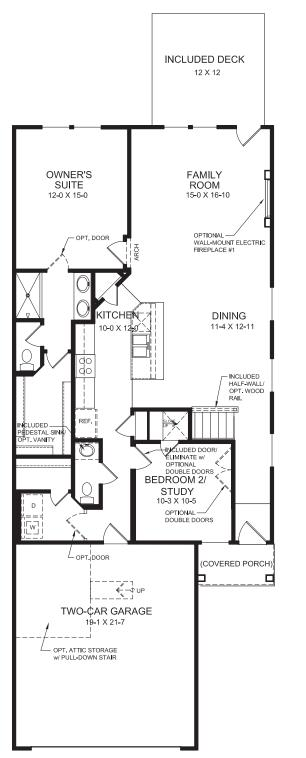
(INCLUDES 9 FT FIRST FLOOR CEILING HEIGHT. NOT AVAILABLE WITH OPTIONAL LOWER LEVEL)

Images & Options Available at **fischerhomes**.com





Approximately 1247 sq ft and Up



FIRST FLOOR DESIGN WITH OPTIONAL FINISHED LOWER LEVEL (INCLUDES 9 FT FIRST FLOOR CEILING HEIGHT. NOT AVAILABLE WITH OPTIONAL LOFT)



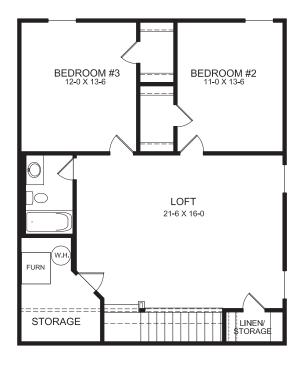
Images & Options Available at fischerhomes.com

RVSD. 01/23 IM 05/20





Approximately 1247 sq ft and Up



OPTIONAL LOFT DESIGN (INCLUDED 8FT CEILING HEIGHT)

Images & Options Available at fischerhomes.com

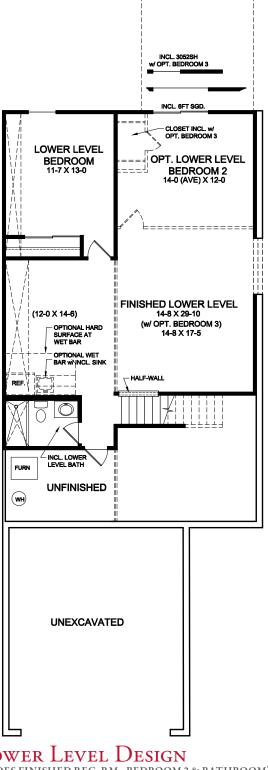
RVSD. 01/23 IM 05/20





Approximately 1247 sq ft and Up

RVSD. 01/23



OPTIONAL FINISHED LOWER LEVEL DESIGN (INCLUDED 8FT CEILING HEIGHT. INCLUDES FINISHED REC. RM., BEDROOM 2 & BATHROOM)

EQUAL HOUSING

Images & Options Available at **fischerhomes**.com